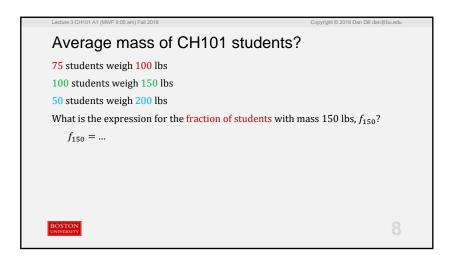
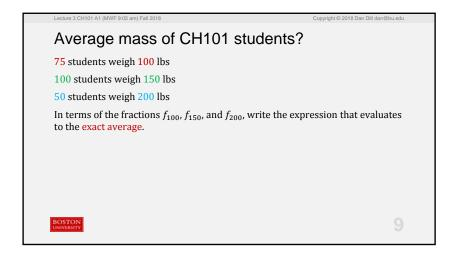


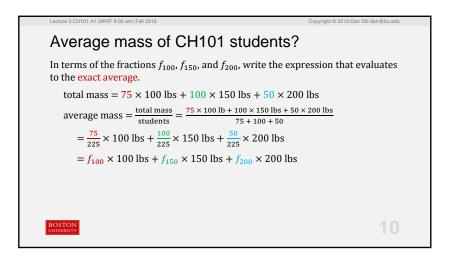
```
[TP] For our hypothetical class,
75 students weigh 100 lbs,
100 students weigh 150 lbs,
50 students weigh 200 lbs.

Based on your "mass spectrum" sketch, roughly (guesstimate), what will the average be?

0% 1. Less than 100
0% 2. Between 100 and 150
0% 3. Between 150 and 200
0% 4. Greater than 200
```







[TP] For our hypothetical class, average weight of a CH101 student is 144 lbs. Which of the following statements is true for this class?

0% 1. The weight of each student is 144 lbs
0% 2. No student weighs 144 lbs
0% 3. Neither of the statements is true.