

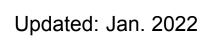


# A Guide for Partnering with BHN Community Health Centers to Support Research Engagement















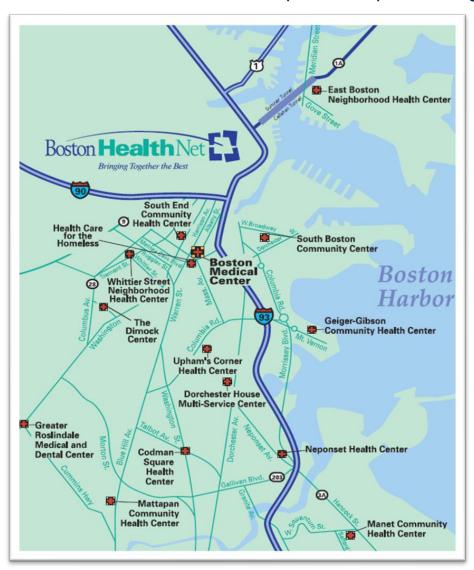






# Boston HealthNet is an integrated delivery network of 11 Community Health Centers which are affiliated with Boston Medical Center Health System

Each Health Center is an independent FWA-assured institution and can be added to INSPIR studies with BMC or BU Medical Campus Principal Investigators.



#### **Participants**

Boston Health Care for the Homeless

Codman Square Health Center

**DotHouse Health** 

East Boston Neighborhood Health Center

Greater Roslindale Medical & Dental\*

Harbor Health Services, Inc.

Manet Community Health Center

Mattapan Community Health Center

South Boston Community Health Center

Upham's Corner Health Center

Whittier Street Health Center

\*Component of BMC FWA



#### **Contents**

#### **Steps for Partnering with Health Centers in Research**

BHN Guiding Principles and Rules of Engagement

Health Center Research Bios (in alpha order)
















#### Steps at a Glance for Partnering with Health Centers in Research Projects



# Identify potential Health Center partner(s)

Review Health Center Bios which include:

- Research Liaison contact
- Clinic Information & Demographics
- Research Priorities& Methodology

Step 02

#### **Submit proposal**

Complete BHN
Project Request Form

- Submit ASAP, at least 1 month prior to grant submission
- Review guiding principles and rules of engagement

Step 03

#### **Visit our Website**

Visit our website for the complete guide to partnering with health centers on research www.bu.edu/ctsi/community-

engagement

Step 04

#### Scan now!



# **Steps for Partnering with Health Centers in Research Projects (1 of 2)**

- I. Utilize the Health Center Bios below to identify potential partner(s)
- II. Complete the <u>BHN Project Request Form</u> to outline your proposed project. This will automatically send an email to the Research Liaison for each Health Center checked in the survey.
  - We ask you complete this form as soon as you have a project in mind. Ideally 1 month before grant submission.
  - Please review Guiding Principles & Rules of Engagement utilized by CHCs in decision making for research participation
  - By including Health Centers in planning, we aim to turn participation into equitable partnership and ensure:
    - Regular and transparent communication
    - Health Center workflow impact and necessary supports are being considered
  - Questions populated in the form will depend on which category your project falls under. This question
    is essential to make sure the appropriate information is collected.
  - Categories include:
    - Planning for grant submission and would like to partner with a BHN CHC
    - Funding awarded, but project has not started and would like to partner with a BHN CHC
    - Active research project in which you would like to add an addendum to include a BHN CHC
    - Data only: Request for CHC data use in active research study (to be abstracted from the CDW)
    - Data only: Request for CHC data use in feasibility analysis (to be abstracted from the CDW)



# **Steps for Partnering with Health Centers in Research Projects (2 of 2)**

- III. Upon receipt of your submission, the CHC will determine their bandwidth to engage and will be in contact within 2 weeks. Further discussions may take place to establish specifics of the partnership.
  - Aggregate count requests, for feasibility analysis, from the Clinical Data Warehouse (CDW) are approved by the BHN Research Data Review Committee and will have a 2 business day turnaround time.
- IV. Once the partnership has been established and both parties are in agreement, the CHC will provide a signed Approval Letter for you to submit to the IRB. At that point research activities may begin within the CHC.

If you have any questions, please reach out to Allyson Richmond, BHN Program Manager (<u>Allyson.Richmond@bmc.org</u>) or Dema Hakim, CTSI Program Manager of Community Engagement (<u>dkhakim@bu.edu</u>).

#### **Contents**

Steps for Partnering with Health Centers in Research

#### **BHN** Guiding Principles and Rules of Engagement

Health Center Research Bios (in alpha order)











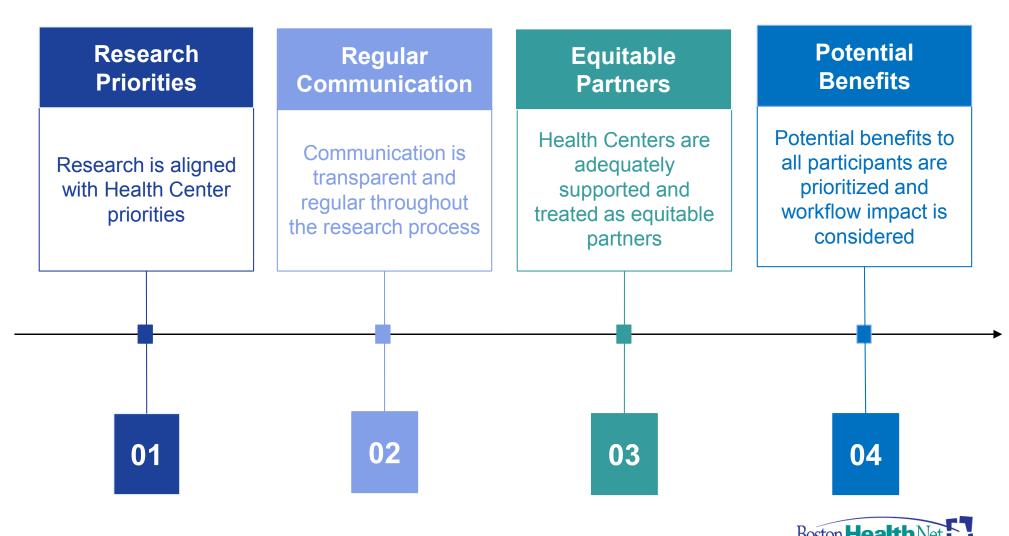






#### Guiding Principles and Rules of Engagement: At a Glance

#### Outline of the Rules of Engagement: Click here for more details



# **Guiding Principles and Rules of Engagement**

#### Research is aligned with Health Center priorities

Researcher Role To be aware of Health Center priorities identified in the CHC bios below

Address local relevance of the research

Health Center Role

Review and update CHC bios annually

#### Communication is transparent and regular throughout the research process

	Invite Health Centers to discuss ideas at least 1 month before a research grant submission
Researcher	Discuss budget guidelines and award amount
Role	Develop data use and security plan
	Define a cadence and method for reporting study progress to the Health Center

Health Center Role Review requests for research when approached 1 month in advance of a grant submission

Provide written response on research participation within 2 weeks of receiving requests

Allows prep to research quires by CDW analysts for counts that align with priorities

# **Guiding Principles and Rules of Engagement**



#### Health Centers are adequately supported and treated as equitable partners

Researcher Role Engage health centers in ongoing dialogue about space, time, and other supports required to participate in the project

Share resources to support health center participation in the project including leadership and recognition

Health Center Role Clearly articulate resources needed to partner and participate in the project

Consider participating in joint authorship of the project manuscript(s)



#### Potential benefits to all participants are prioritized and workflow impact is considered

	Consider study methodology where control groups receive some benefit other than compensation, if possible
Researcher Role	Allow patients to opt in to be contacted rather than opt out, if possible
	Consider the feasibility of integrating the study methodology into health center specific workflows and best practices

Health Center Role

Review and update best practices annually

#### **Contents**

Steps for Partnering with Health Centers in Research

BHN Guiding Principles and Rules of Engagement

**Health Center Research Bios (in alpha order)** 















# **Health Center Research Bios (in alpha order)**

Boston Health Care for the Homeless Program

Codman Square Health Center

DotHouse Health

East Boston Neighborhood Health Center Greater Roslindale Medical & Dental Center

Harbor Health Services

Manet Community
Health Center

Mattapan
Community Health
Center

South Boston
Community Health
Center

Upham's Corner Health Center

Whittier Street Health Center



#### **Boston HealthCare for the Homeless Program Research Bio**



Contact Info			
Research Liaison	Emily Hall (institute@bhchp.org)		
СМО	Jessie Gaeta, MD		
CEO	Barry Bock		

Clinic Info			
Service Area	Boston & Surrounding Communities		
Number of Sites	69		
Primary Care Patients	9,796	FWA# 00021231	
Annual Clinic Visits	97,777	Expiration: 1/14/2026	

Patient Demographics			
Male	68% Asian/Pacific Islander 1.1%		
Female	32%	Black/African American	28.7%
Medicaid	63%	White	39.7%
Primary Language not English	13%	Hispanic/Latino	19.5%
Most Common Languages Spoken	Englis	h, Spanish, Haitian Creole	

Link to Full UDS Data Set

https://www.bhchp.org/	
https://www.bhchp.org/	

#### Research Priority Topics

- Health impacts of homelessness
- SUD including OUD, overdose, polysubstance use, racial and ethnic inequities in SUD care, harm reduction, supervised consumption
- · Tobacco use disorder
- HIV including prevention among PWID, med adherence, housing
- HCV
- Public health implications of policies impacting people experiencing homelessness
- · Cancer disparities
- · Aging and homelessness
- Women, children, and families experiencing homelessness

#### Best Practices: Research Methodology

BHCHP has supported and conducted research projects spanning a wide range of methodologies, including retrospective analyses of electronic health record data, cross-sectional surveys, prospective observational studies, clinical trials, and qualitative inquiries.

The proposed methodology should be appropriate to the research question being examined and feasible to execute.

Please note that student-led "scholarly projects" are rarely approved.

#### **Codman Square Health Center Research Bio**



Contact Info			
Research Liaison	Stephen Tringale, MD (Stephen.Tringale@codman.org)		
СМО	Renee Crichlow, MD		
CEO	Sandra Cotterell		

Clinic Info			
Service Area	Dorchester & Surrounding Communities		
Number of Sites	2		
Primary Care Patients	23,616	FWA# 00001457	
Annual Clinic Visits	104,080	Expiration: 2/20/2023	

Research	Priority	<b>Topics</b>
	ريورورو	,

 Improving systems and delivery of care that promote social and racial health equity

Patient Demographics			
Male	41% Asian/Pacific Islander 1.5%		
Female	59%	Black/African American	70.6%
Medicaid	42%	White	6.1%
Primary Language not 20% English		Hispanic/Latino	9.9%
Most Common Languages Spoken	English, Haitian Creole, Spanish		

**Link to Full UDS Data Set** 

https://www.codman.org/

- Engagement with the CHC staff prior to development of the final research methodology whenever possible
- Research that provides health center staff with training, expertise, support or resources that align with our own goals
- Researchers who seek to understand CHC flow in order to develop a process that will enhance flow or outcomes



#### **DotHouse Health Research Bio**



Contact Info			
Research Liaison	Stephen Tringale, MD (Stephen.Tringale@codman.org)		
СМО	Huy Nguyen, MD		
CEO	Michelle Nadow		

Clinic Info		
Service Area	Dorchester & Surrounding Communities	
Number of Sites	1	
Primary Care Patients	19,867	FWA# 00008096
Annual Clinic Visits	81,061	Expiration: 9/24/2020

opics

Coming Soon

Patient Demographics				
Male	42%	Asian/Pacific Islander	37.4%	
Female	58%	Black/African American	24.5%	
Medicaid	43%	White	11.1%	
Primary Language not English	48% Hispanic/Latino 17.89			
Most Common Languages Spoken	Provided by CHCs			

**Link to Full UDS Data Set** 

http://www.dorchesterhouse.org/

#### Best Practices: Research Methodology

Coming Soon



# **East Boston Neighborhood Health Center Research Bio**



Contact Info				
Research Liaison	Celia Bora, DNP (borac@ebnhc.org)			
СМО	Jackie Fantes, MD			
CEO	Greg Wilmot (interim)			

Clinic Info				
Service Area	East Bost	on & Surrounding Communities		
Number of Sites	7			
Primary Care Patients	76,757	FWA# 00021553		
Annual Clinic Visits		Expiration: 8/20/2024		

Researc	h Pr	iorii	ty 7	lopi	cs

Coming Soon

Patient Demographics				
Male	45%	Asian/Pacific Islander	1.3%	
Female	55%	Black/African American	3.9%	
Medicaid	33%	White	17.3%	
Primary Language not English	60% Hispanic/Latino 70.29			
Most Common Languages Spoken	To be provided by CHCs			

**Link to Full UDS Data Set** 

https://ebnhc.org/ & https://sechc.org/se/

#### Best Practices: Research Methodology

Coming Soon



#### **Greater Roslindale Medical & Dental Center Research Bio**



Contact Info				
Research Liaison	Arielle Albert (Arielle.albert@bmc.org)			
СМО	Jennifer Trieu, MD			
CEO	Courtney Urick			

Clinic Info			
Service Area	Roslinda	le, Hyde Park, West Roxbury	
Number of Sites	1		
Primary Care Patients	6,123	FWA# 00023612	
Annual Clinic Visits	12,374	Expiration: 6/4/2025	

#### Research Priority Topics

- Operations: treatment cost analysis, wait-time reduction, medical equipment utilization analysis
- Population Health: diabetes (A1c), health equity (health access/affordability), needs assessment, cancer prevention, chronic conditions, hypertension, pediatric immunization, COVID-19
- Behavioral Health

Patient Demographics					
Male	41%	Asian/Pacific Islander	2.4%		
Female	59%	Black/African American	26.1%		
Medicaid	30%	White	36.9%		
Primary Language not English	20% Hispanic/Latino 16.6				
Most Common Languages Spoken	Albanian, English, Greek, Portuguese, French-Creole, Spanish				

https://www.roslindale.org/

- **Study methodologies:** qualitative surveys, focus groups, 1:1 interviews, secondary data analysis (contracted out)
- Workflow considerations: integrating SDOH into clinical practice, flowcharts, written-workflows (step-bystep/ if-then statements)



#### Harbor Health Services Research Bio



#### **Contact Info**

Research Liaison

CMO

Not accepting new projects at this time

**CEO** 

	Clinic Info
Service Area	Boston, the South Shore, Cape Cod
Number of Sites	7
Primary Care Patients	28,909
Annual Clinic Visits	139,404

# Research Priority Topics

#### Patient Demographics Male Asian/Pacific Islander 13.1% 42% Female Black/African American 58% 12.4% Medicaid 50% White 52.1% Primary Language not 20% Hispanic/Latino 11.9% **English**

#### **Link to Full UDS Data Set**

https://www.hhsi.us/

BU Clinical & Translational Science Institute



#### **Manet Community Health Center Research Bio**



Contact Info				
Research Liaison	Ivy Opoku-Mensah, FNP-BC (iopoku@manetchc.org)			
СМО	Lily Young, MD			
CEO	Cynthia Sierra			

Clinic Info				
Service Area	Quincy, F	Hull, Taunton, Attleboro		
Number of Sites	6			
Primary Care Patients	20,202	FWA# 00008094		
Annual Clinic Visits	75,670	Expiration: 4/22/2021		

Research F	Priority	<sup>,</sup> To <sub>l</sub>	pics
------------	----------	------------------------------	------

- Preventative meds
- Cancer screenings
- Vaccine trials
- Chronic disease

Patient Demographics			
Male	48%	Asian/Pacific Islander	7.7%
Female	52%	Black/African American	5.6%
Medicaid	35%	White	53.4%
Primary Language not English	47%	Hispanic/Latino	4.9%
Most Common Languages Spoken	Chinese/Mandarin, Portuguese, Arabic, Spanish		

#### **Link to Full UDS Data Set**

https://www.manetchc.org

#### Best Practices: Research Methodology

Surveys, action and correctional. Those that involve patients going out to sites, we find patients will do if there is a stipend/incentive.

# **Mattapan Community Health Center Research Bio**



Contact Info				
Research Liaison				
СМО	Not accepting new projects at this time			

Clinic Info		
Service Area	Mattapan	& Surrounding Communities
Number of Sites	1	
Primary Care Patients	8,510	FWA# 00028888
Annual Clinic Visits	35,701	Expiration: 10/24/2024

Annual Clinic visits 35,701 Expiration: 10/24/2024		4	
Patio	ent De	emographics	
Male	41%	Asian/Pacific Islander	0.7%
Female	59%	Black/African American	77.8%
Medicaid	45%	White	2.3%

	<u>Link</u>	to	Full	<b>UDS</b>	Data	Set
la 4				44		

11%

https://www.mattapanchc.org/

Hispanic/Latino

6.3%

Research	<b>Priority</b>	<b>Topics</b>
----------	-----------------	---------------

#### Best Practices: Research Methodology



Primary Language not

**English** 

**CEO** 

#### **South Boston Community Health Center Research Bio**



Contact Info		
Research Liaison	Cheralyn Johnson, FNP-BC (ChJohnso@sbchc.org)	
СМО	Nisha Thakrar, MD	
CEO	William Halpin	

Clinic Info			
Service Area	South Bo	eston	
Number of Sites	2		
Primary Care Patients	14,335	FWA# 00029703	
Annual Clinic Visits	58,364	Expiration: 6/26/2025	

Research	<b>Priority</b>	y Topics
----------	-----------------	----------

- COVID-19 long term syndromes
- · Complex care management
- Population health
- SDOH
- SUD, Alcohol & Tobacco use
- 30 Min Primary Care Visits
- COVID risk reduction

Patient Demographics			
Male	44%	Asian/Pacific Islander	2.1%
Female	56%	Black/African American	4.8%
Medicaid	27%	White	54.9%
Primary Language not English	17%	Hispanic/Latino	12.4%
Most Common Languages Spoken	English, Albanian, Spanish		

**Link to Full UDS Data Set** 

https://www.sbchc.org/

- Model for Improvement
- PDSA Cycles
- Observational Study
- Planned Experimentation
- Factorial Analysis



# **Upham's Corner Health Center Research Bio**



Contact Info			
Research Liaison	Phil Lederer, MD (plederer@Uphams.org)		
СМО	Paul Geltman, MD		
CEO	Jagdeep (Jay) Trivedi		

Clinic Info			
Service Area	North Dorchester & Adjacent Neighborhoods		
Number of Sites	5		
Primary Care Patients	9,959	FWA# 00001844	
Annual Clinic Visits	53,480	Expiration: 7/25/2023	

Research	า P	riori	ty 7	opic	S

Coming Soon

Patient Demographics			
Male	39%	Asian/Pacific Islander	2.8%
Female	61%	Black/African American	54.6%
Medicaid	47%	White	5.0%
Primary Language not English	48%	Hispanic/Latino	32.1%
Most Common Languages Spoken	Provided by CHCs		

**Link to Full UDS Data Set** 

https://uphamscornerhealthcenter.org/

#### Best Practices: Research Methodology

Coming Soon



#### Whittier Street Health Center Research Bio



#### Contact Info

Research Liaison

Not accepting new projects at this time

**CEO** 

**CMO** 

Clinic Info			
Service Area	Roxbury & Surrounding Communities		
Number of Sites	2		
Primary Care Patients	23,172	FWA# 00007979	

#### Research Priority Topics

Patient Demographics			
Male	44%	Asian/Pacific Islander	3.0%
Female	56%	Black/African American	40.3%
Medicaid	41%	White	13.5%
Primary Language not English	35%	Hispanic/Latino	43.2%

#### **Link to Full UDS Data Set**

https://www.wshc.org/

BU Clinical & Translational Science Institute

