UK Tier-4 (General) Student Visa Instructions

(Students applying WITHIN the United States)

BU Study Abroad London Programmes - Summer 2019

Step One: Upload Your Passport & Receive Your CAS Number

Upload a signed, color copy of your passport to the <u>London Personal Page</u> "Passports & Visas" tab, and input passport information in the fields provided on the right-side of the tab. Next, please click on the "Request CAS" button.

Once the upload is complete and the CAS request is verified by the London staff, you should receive your "Confirmation of Acceptance of Studies" (CAS) number on your London Personal Page within 5-7 business days.

Step Two: Apply Online for Your Visa

Create an account for your visa application on the <u>UK Visas & Immigration (UKVI)</u> website. Use the Sample Form below as a guide to completing your application accurately.

UKVI APPLICATION QUESTIONNAIRE

Account Creation	
Confirm your visa type	Tier-4 (General) Student Visa
Enter the country in which you are making	USA
your application	
List of Premium Application Centres & USCIS	All students scroll to the bottom and select "I
Application Support Centres	can go to an appointment at one of these
	application support centres".
Apply Now	Select "Apply Now".
Email Address & Password	Please use an email that you frequently
	check and note your password for future use!

Personal Details	
What is your name as given in your current	Enter your Given Name (First) and Family
passport or travel document?	Name (Last).
Have you been known by any other names?	Most students answer "No".
Do you have a Confirmation of Acceptance	All students answer "Yes".
of Studies Number?	
Confirmation of Acceptance of Studies (CAS)	Enter the 14-digit CAS number from your
Reference Number	"Passports & Visas" Tab of the London
	Personal Page starting with the letter "E".
U.S. Address	Enter your US address. International
	students should enter their US-based
	address.
Contact Number	Enter your best contact number.
How long have you lived at this address?	Enter length of time as appropriate.
What is the ownership status of your home?	Most students answer either "I rent it" or "I
	live with my family".
What is your gender, as shown in your	Enter gender as appropriate.
passport or travel document?	
What is your relationship status?	Most students will answer "Single".
Country of Nationality	Enter your nationality
Date of Birth	Enter date of birth in DD/MM/YYYY format.
Country of Birth	Enter country where you resided at birth.
Place of Birth	Enter state/city where you were born.

Passport Information	
Passport or travel document reference number	Enter your passport number
Place of issue	Enter the city or province your passport was issued within.
Issue Date	Refer to passport for issue date.
Expiry Date	Refer to passport for expiry date.
Do you have another passport or travel document?	If no, answer "No". If yes, please enter details of your other
	passport(s). If you have a previously expired passport and no longer have the details,
	please enter "Lost or Stolen" or "Retained by Passport Issuer" in the "Passport or Travel Document Reference Number" section.
Do you have a national identity card?	All US citizens and most international students answer "No" unless given a nationality identity card by their government.

Immigration Status (QUESTION FOR INTERNATIONAL STUDENTS ONLY)	
What permission do you have to be in the United States of America?	Most students will answer "I have a temporary visa" or "I am a permanent resident."

Travel & Family Information	
Date you plan to arrive in the UK?	21/05/2019
How long do you intend to stay in the UK?	All students answer "11 Weeks".
Spoken language preference?	Enter "English" or other language as
	necessary.
Study as a Tier-4 (Child) student	Most students answer "No".
QUESTION FOR INTERNATIONAL STUDENTS	
ONLY!	
Are you coming to the UK to study at a	All students answer "No"
higher education institution? QUESTION	
FOR INTERNATIONAL STUDENTS ONLY!	
Are you attending a short-term study	All students answer "Yes".
abroad programme in the UK as part of a	
university course in the USA? QUESTION	
FOR INTERNATIONAL STUDENTS ONLY!	
Does anyone rely on you for financial	All students answer "No".
support?	
Parent/Guardian Information	Enter details for two parents, including:
	Given Name, Family Name, Date of Birth,
	Nationality, and Nationality of Birth.
Do you have any family in the UK?	Most students answer "No".
	If yes, enter immediate family details as
	appropriate. Do not indicate "Yes" for
	grandparents or any family other than
	immediate family!
Will you be travelling to the UK as part of an	All students answer "No".
organised group?	
Will you be travelling to the UK with	All students answer "No" regardless of whom
someone who is not your partner, spouse or	they are traveling with.
dependant?	
Do you have an address for where you are	All students answer "Yes".
going to stay in the UK?	
Where are you planning to stay in the UK?	Boston University London Programmes
Address of stay in the UK	Use the below address information exactly as
	presented:

	Boston University London Programmes
	43 Harrington Gardens
	Kensington
	Town/City: London
	Postal Code: SW74JU
When will you arrive there?	21/05/2019
When will you leave there?	02/08/2019 (same for all students)
Will you be staying anywhere else in the	All students answer "No."
UK?	

Travel History	
How many times have you travelled to the	Answer as appropriate.
UK in the past 10 years?	
Have you been issued with a UK visa in the past 10 years?	Most students will answer "No". If yes, please enter previous UK visa details as appropriate.
How many times have you visited the	Answer as appropriate and to the best of
following places in the past 10 years?	your historical knowledge.
Have you visited any other countries in the	Answer as necessary; when international
past 10 years?	travel history is complete answer "No" to
	continue.

Immigration & Criminal History	
Have you ever been: refused a visa for the	Most students answer "No".
UK, deported from the UK, removed from	
the UK, required to leave the UK, refused	
entry at the UK border	
Have you ever been: refused a visa for any	Most students answer "No".
country other than the UK, deported from	
any country other than the UK, removed	
from any country other than the UK,	
required to leave any country other than the	
UK, refused entry at the border of any	
country other than the UK	
At any time have you ever had any of the	Most students answer "No, I never had any
following, in the UK or in another country: A	of these", but please do report any speeding
criminal conviction; A penalty for a driving	tickets or other offences you have received.
offence; An arrest or charge for which you	Parking tickets do not need to be reported.
are currently on, or awaiting trial; A caution,	
warning, reprimand or other penalty; A civil	

court judgement against you, for example for non-payment of debt, bankruptcy proceedings or anti-social behaviour; A civil penalty issued under UK immigration law; No, I never had any of these	
In either peace or war time have you ever been involved in, or suspected of involvement in, war crimes, crimes against humanity, or genocide?	All students answer "No".
Have you ever been involved in, supported or encouraged terrorist activities in any country?	All students answer "No".
Have you ever been a member of, or given support to, an organisation which has been concerned in terrorism?	All students answer "No".
Have you, by any means or medium, expressed views that justify or glorify terrorist violence or that may encourage others to commit terrorist or other serious criminal acts?	All students answer "No".
Previous employer information	Most students indicate "I have not worked in any of the jobs listed above".

Visa Sponsor Information	
What is your sponsor license number?	3UNW4WWE2 (same for all students!)
Sponsor's address?	Use the below address information exactly as presented:
	Boston University London Programmes 43 Harrington Gardens Kensington Town/City: London Postal Code: SW74JU
Will you be studying at a school or higher education institution?	All students answer "higher education institution".
Is this the site where the majority of your study will take place?	All students answer "Yes".
Did you apply through your course through UCAS?	All students answer "No".
Do you need to obtain permission from the ATAS?	All students answer "No".

Maintenance & Fees	
Will you be receiving money from an official	All students answer "No".
financial sponsor for your continuing	
studies?	
Name of sponsor institution	Boston University London Programmes
Course Name	London Internship Program or London
	Graduate Mass Communication Program
Qualification you will get	London Internship - "RQF6/SCQF9/10" or
	London Grad Mass Comm – "RQF7/SCQF11"
Are you going to be a student union	All students answer "No".
sabbatical officer?	
Course Start Date	21/05/2019
Course End Date	02/08/2019
Have you or your parent(s)/legal guardian(s)	All students answer "Yes" even if your bill is
already paid any money to your sponsor for	not yet paid to BU or your home institution.
accommodation?	
How much has been paid?	London Internship - 4,142 GBP
	London Grad Mass Comm – 1,336 GBP
How can you prove this amount has been	All students answer "My sponsor has
paid?	confirmed this information on my CAS".
What are your course fees for your first	London Internship - 6,238 GBP
year?	London Grad Mass Comm – 14,775 GBP
Have you or your parent(s) or legal	All students answer "Yes" even if your bill is
guardian(s) already paid any of your course	not yet paid to BU or your home institution.
fees?	
How much has been paid?	London Internship - 6,238 GBP
	London Grad Mass Comm – 14,775 GBP
How can you prove this amount has been	All students answer "My sponsor has
paid?	confirmed this information on my CAS".
Student Loan: Are any of the maintenance	All students answer "No" even if they may
funds required for this application in the	have a student loan for the program.
form of a student loan?	
Are all of the maintenance funds required	All students answer "Yes" even if your fees
for this application in a bank account with	are being paid by your parents or by financial
your name on it?	aid.
Add further details	Most students will answer "None"
	Most students will select "Statements from a
Documents showing the required	bank or building society account" or "Letter
maintenance funds QUESTION WILL APPEAR	from a bank, building society or other
FOR CERTAIN INTERNATIONAL STUDENTS	recognised financial institution".
ONLY!	

Differentiation Agreement	
Do you want to submit your application	All students answer "Yes".
under the differentiation arrangement?	
Mandatory Documents	Tick the box to confirm your understanding
	of the mandatory documents to send to the
	visa processing center. Refer to the UK Visa
	Application Document Checklist at the end of
	this form to double check that you have the
	correct documents.
REVIEW AND CHECK YOUR ANSWERS!!!	

Declaration	
Review and accept the declaration by the UKVI to advance in your application.	

IMMIGRATION HEALTH SURCHARGE

Immigration Health Surcharge		
Students studying less than 6 months in the	Scroll to the bottom and click "Go to IHS	
UK are not charged an Immigration Health	Website".	
Surcharge, but must register regardless.		
Pay towards your healthcare in the UK	Scroll to the bottom and click "Continue".	

Your Details (Enter only the missing information)		
Are you applying to stay in the Isle of Man,	No	
Jersey or Guernsey?		
Course Start Date	21/05/2019	
Course End Date	02/08/2019	
Are you applying to continue on the same	All students answer "No" (even if you have	
course for which you were last given Tier-4	been granted a Tier-4 visa before).	
Leave to Enter or Remain?		
Is your course at NQF7?	London Internship Program students answer "No".	
	London Graduate Mass Communication Program students answer "Yes".	
Is your course a Master's degree?	London Internship Program students answer "No".	
	London Graduate Mass Communication	
	Program students answer "Yes".	
Is your course for 13 months or less?	Yes	
Please select the location of your course	All students select "Other".	

Summary	Scroll to the bottom and click "These details are correct".
Declaration	Scroll to the bottom and click "I agree".
Total Charge	Total charge should be USD 0.00
Complete	Record your IHS reference number and click
	"return to my visa application".

BIOMETRICS RESIDENCE PERMIT

Biometrics Residence Permit			
Students studying less than 6 months in the	Scroll to the bottom and click "Collect from a		
UK do not need to collect a Biometrics	UK Post Office" then "SW7 4JU" as the Postal		
Residence Permit, but must indicate a post	Code. If done correctly, the location will		
office regardless in order to continue their	show as:		
application.	Post Office - Kensington		
	208 - 212 Kensington High Street		
	London		
	W8 7RG		
	Click "Save and Continue".		

VISA PROCESSING SERVICES

		•	
Choose	a	Service	
CHOOSE	u	JCI VICC	

Please use the document linked below to help you select the most appropriate service and cost for your unique visa application:

Most students will select either "Standard Service" (no additional fees) or "Priority Service" (additional fee applies).

How Should I Submit My Tier-4 UK Visa Application?

Please <u>DO NOT</u> purchase "Bronze," "Silver," or "Gold" services until first meeting with your Program Manager.

SCHEDULE BIOMETRICS APPOINTMENT

Choose a visa application centre	
Students are able to book appointments at either Standard Application Centres (no additional cost) or at Premium Application Centres (additional cost applies).	Choose either the Standard Application Centre (no additional cost) or Premium Application Centre (additional cost applies) nearest to your location.

Students who book a standard appointment will be required to submit their applications through either a BU Study Abroad group mailing or mailing on their own only.

Students who book premium appointments will be required to submit application materials in person at the Premium Application Centre, not by mail.

Choose an appointment

Date & Time

Choose carefully – you must be prepared to mail/submit your application materials within 1-10 days of your biometrics if you selected a "Standard Service" or "Priority Service" appointment or in person if you selected a "Premium" service package.

Choose a date and time to attend your biometrics appointment in person.

PAYMENT PROVIDER

Choose your card provider

It is best practice to contact your bank/credit card company BEFORE submitting the payment, as the charge comes from the UK and may be flagged by your bank as fraudulent if not cleared in advance.

Select card type, then "Continue to WorldPay" to be redirected to the payment portal.

DOWNLOAD & PRINT

Print Application & Biometrics Confirmation Sheet

At this stage, you can no longer go back and make changes to your application. Contact your Program Manager if you notice an error.

Print your:

- Tier-4 General Student Visa
- Application Biometrics Confirmation Details
- Document Checklist

Step Three: Attend Your Biometrics Appointment (Standard OR Premium)

During this appointment, no evaluation of your visa application will take place. Electronic fingerprints and a photo will be taken and stored in the US State Department database.

 If you chose a "Standard Services" or "Priority Service" Appointment

To attend this appointment, you will need to bring:

- √ Your actual passport, signed
- ✓ Biometrics Appointment Details (printed from your UKVI account. An email will NOT substitute)
- ✓ Printed Tier-4 visa application (from your UKVI account)
- If you chose a "Premium Services (Bronze, Silver, Gold)"
 Appointment

To attend this appointment, you will need to bring:

- ✓ Your actual passport, signed
- ✓ Photocopy of your passport
- ✓ Biometrics Appointment Details (printed from your UKVI account. An email will NOT substitute)
- ✓ Printed Tier-4 visa application (from your UKVI account)
- ✓ Receipt of your "Premium Service" payment
- ✓ Printed return shipping label

^{**} Students who book a Premium Appointment will be required to submit their visa application materials in person at the Premium Application Centre, and are finished after this step **

Step Four: Mail Your Visa Application Materials (Standard appointments only)

Submit your full visa application to the UKVI Scanning Hub in New York. If you are applying in the US, you <u>must</u> use this processing center. The only way to submit your full visa application is by mail – *in person appointments, drop-offs, and pick-ups are not allowed*. Applications are typically processed in 14-21 business days, upon arrival at the processing center.

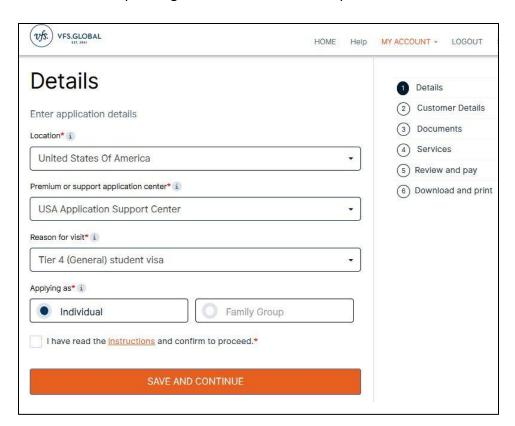
THERE ARE TWO METHODS FOR SUBMITTING YOUR APPLICATION:

1. Use a group mailing through the BU Study Abroad office. (*RECOMMENDED*)

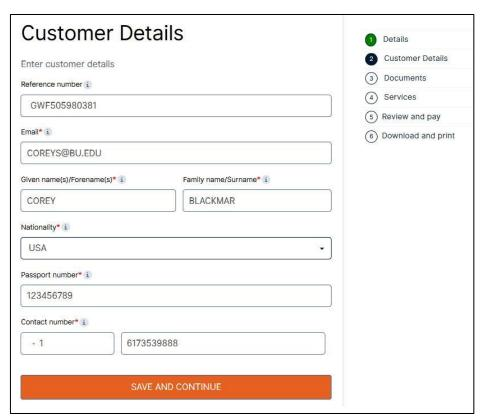
BU Study Abroad will collect visa applications and mail them to the UKVI Scanning Hub in New York on *TWO* mailing dates (March 22 and April 10, 2019; pick one).

You will need to provide your return shipping so the UKVI Scanning Hub can mail your passport/visa back to you.

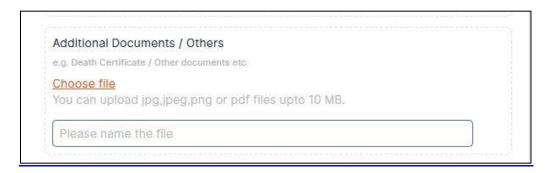
- 1. Go to https://mycart.vfsglobal.co.uk/MyCart/Account/Register#no-back
- 2. If you haven't already registered, register using the email address associated with your online visa application account
- 3. Activate your account
- **4.** Enter the corresponding information EXACTLY as pictured below:



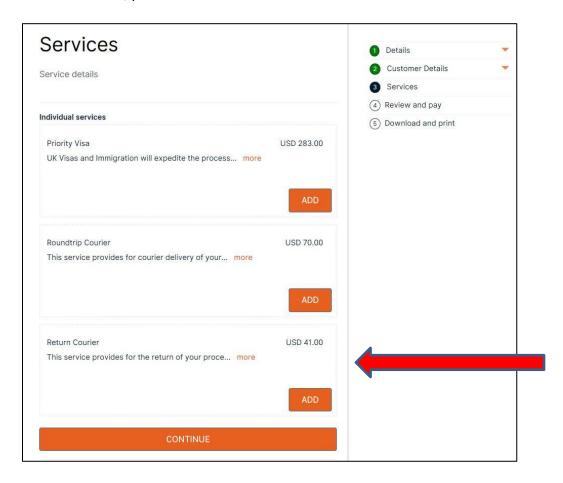
5. Enter Customer Details (tailor to your individual application information)



6. Under Upload Documents, please upload a photocopy of your passport under the "Additional Documents/Others" section. Please **DO NOT** upload any other documents.



7. Under Services, please select "Return Courier Service"



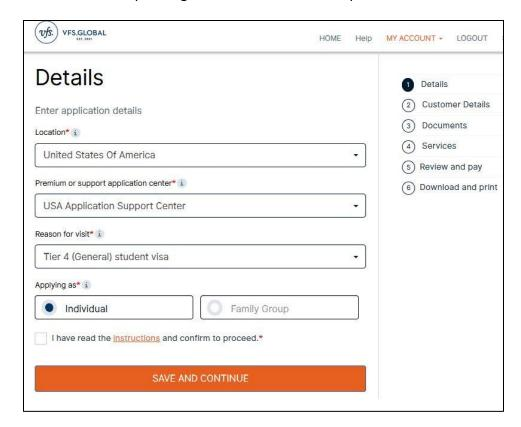
- 8. You will be asked to pay for services, and then print one (1) shipping label
- 9. Attach this shipping label to a return envelope (a bubble mailer works well)
- **10.** <u>USE THIS CHECKLIST</u> to make sure you have all the items you need to submit for group mailing!
- 11. Submit your application to the BU Study Abroad office either in person or by mail (please use a trackable shipping method such as FedEx, UPS, or DHL). Once received, program managers will look for errors, and mail applications in a group to the UKVI Scanning Hub.
 - ✓ Be sure that you will be at the address you indicate as your return address for at least 4 weeks after mailing. Keep in mind winter and summer breaks, and your campus' mail forwarding process when selecting an address.

The advantage of this method is increased accuracy of your application, and occasionally reduced processing times. You will need to submit your application to the study abroad office exactly the same as you would send it to the processing center. If you need to expedite your visa application, please submit independently.

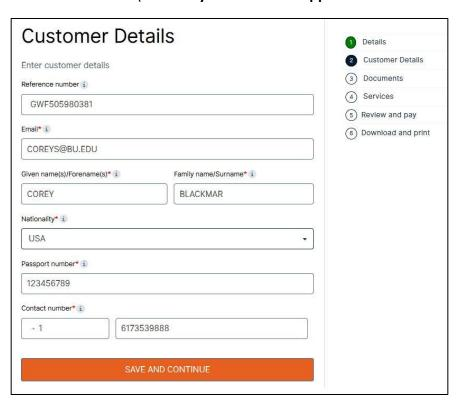
2. Mail your visa application independently to the UKVI Scanning Hub.

You will need to provide round-trip shipping to and from the UKVI Scanning Hub.

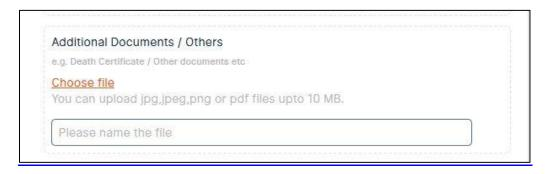
- 1. Go to https://mycart.vfsglobal.co.uk/MyCart/Account/Register#no-back
- 2. If you haven't already registered, register using the email address associated with your online visa application account
- **3.** Activate your account
- **4.** Enter the corresponding information EXACTLY as pictured below:



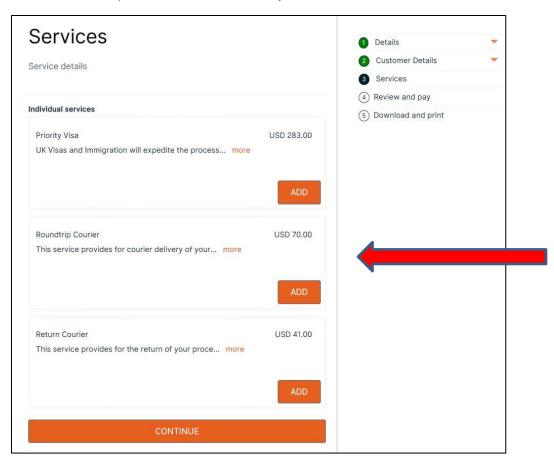
5. Enter Customer Details (tailor to your individual application information)



6. Under Upload Documents, please upload a photocopy of your passport under the "Additional Documents/Others" section. Please **DO NOT** upload any other documents.



7. Under Services, please select "Round-Trip Courier Service"



- 8. You will be asked to pay for services, and then print two (2) shipping labels
- **9.** Purchase two (**2**) bubble mailer envelopes. The 1st envelope will have the return shipping label attached to it (this goes inside the 2nd envelope). The 2nd envelope will have the shipping label addressed **TO** the UKVI Scanning Hub attached to it.
- **10.** <u>USE THIS CHECKLIST</u> to make sure you have all the items you need to mail your items to the UKVI Scanning Hub in NY!
 - a. Be sure that you will be at the address you indicate as your return address for at least 4 weeks after mailing. Keep in mind winter and summer breaks, and your campus' mail forwarding process when selecting an address.

This method might be right for you if you have international travel plans, need to expedite your application, or if you are unable to submit your application for a group mailing. You may request a time to meet with your program manager, either in person or by phone/email, to go over your full application prior to mailing.